

## MC055S IP65 Microwave Sensor For Flood Light







### Introduction

- Automatic switching based on motion and light level.
- Zero-crossing point operation helps protect the sensor against in-rush current.
- Super Compact size makes it suitable to fix within most luminaires.
- 3-pole press-in terminal (L, N, L'), easy assembly.
- Detection area, time delay and daylight threshold can be precisely set via DIP switch.
- Replace PIR sensor for flood light directly.

MC055S is an innovative and active motion detector with HF system 5.8GHz. Motion can be detected through plastic, glass and thin non-metal materials.

The sensor supplies a simple energy-saving solution to use light only when and where you need it. It automatically switches on/off light based on motion and ambient light level. Can control all kinds of lamps, for example, halogen, fluorescent and LED lights. Compact size and small casing, suitable to fix within most luminaires. 3-pole press-in terminal (L, N, L'), very easy to install.

The high quality relay is particularly suitable for commercial use with switching power up to 400W for LEDs and fluorescent lamps and up to 800W for incandescent lamps.















Mounting Height 6m Max.

utomatic On/Off

5 Years Guarantee



# **ON-OFF Function**

#### Motion sensor MC055S + LED driver or ballast (Any brand)

MC055S is an innovative motion sensor, switch on the light on detection of movement, and switch off after a hold time when there is no motion detected. As built-in daylight sensor can read brightness value, the sensor does not switch on the light if with sufficient natural light.



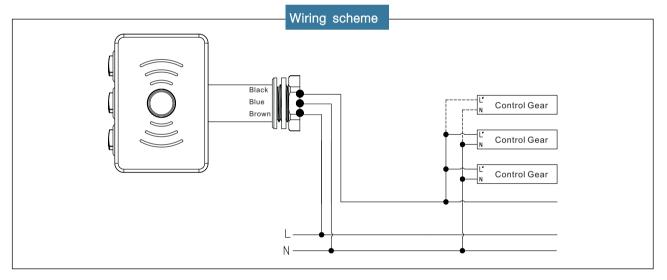
With sufficient light, the lamp doesn't switch on.



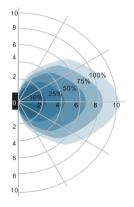
With insufficient ambient light, the sensor switches on the lamp when motion is detected.



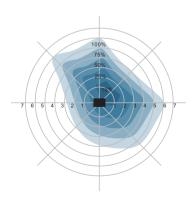
After hold time, the sensor switches off the lamp when no motion is detected.



### **Detection Pattern**

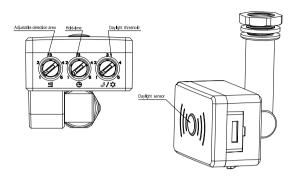


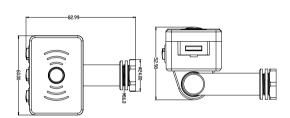
Wall mounting pattern (Unit: m) Suggested installation height: 1-1.8m



Ceiling mounting pattern (Unit: m) Suggested installation height: 2.5-6m







MC055S		
Operating voltage	220~240Vac, 50Hz	
Rated load	400W(inductive), 800W (resistive)	
HF system	5.8GHz±75MHz, ISM wave band	
Transmitting power	<0.5mW	
Power consumption	≤0.5W(standby)	
Detection Area	4m (@3m mounting height)	
	10m(@1.5m wall mounting height)	
Detection sensitivity	10% / 25% / 50% / 75% / 100%	
Hold time	5s/30s/90s/3min/30min	
Daylight sensor	2lux / 10lux / 25lux / 50lux / Disable	
Mounting height	6m Max.	
Motion detection	0.5~3m/s	
Detection angle	150°(wall installation)	
	360° (ceiling installation)	
Operating temperature	-25℃~60℃	
IP rating	IP65	

## Setting

By selecting the combination on the DIP switch, sensor data can be precisely set for each specific application.



#### Detection area

Detection area can be reduced by selecting the combination on the DIP switches to fit precisely each application.



#### Hold time

Refers to the time period the lamp remains at 100% illumination after no motion detected.

2 3 4 5 5 5 5 5 5 5 5 5 5 5 5 5 5 5 5 5 5	1	2Lux
	2	10Lux
	3	25Lux
	4	50Lux
	5	Disable

### Daylight sensor

The sensor can be set to only allow the lamp to illuminate below a defined ambient brightness threshold.

When set to Disable mode, the daylight sensor will switch on the lamp when motion is detected regardless of ambient light level.

50lux, 25lux: twilight operation, 10lux, 2lux: darkness operation only.